

# EASTMAN PERFORMANCE FILMS, LLC TEST REPORT

## **SCOPE OF WORK**

ASTM E1886 AND ASTM E1996 TESTING ON ANNEALED WINDOW WITH PFS ATTACHED 8 MIL FILM, DUAL PANE WET GLAZED FIXED WINDOW

### **REPORT NUMBER**

N9806.01-109-44

# **TEST DATES**

08/11/22 - 08/12/22

# **ISSUE DATE**

02/27/23

# **PAGES**

16

# **DOCUMENT CONTROL NUMBER**

RT-R-AMER-Test-2806 (06/15/21) © 2017 INTERTEK





Telephone: 717-764-7700 Facsimile: 717-764-4129 www.intertek.com/building

### TEST REPORT FOR CUSTOMER NAME OR SIMPLE NAME

Report No.: N9806.01-109-44

Date: 02/27/23

### **REPORT ISSUED TO**

### **EASTMAN PERFORMANCE FILMS, LLC**

4210 The Great Road Fieldale, Virginia 24089

### **SECTION 1**

### **SCOPE**

Architectural Testing, Inc. (an Intertek company), dba Intertek Building & Construction (B&C) was contracted by Eastman Performance Films, LLC to perform testing in accordance with ASTM E1886 and ASTM E1996 on their Annealed Window with PFS Attached 8 Mil Film, dual pane wet glazed fixed window. Results obtained are tested values and were secured by using the designated test method(s). Testing was conducted at Intertek B&C test facility in York, Pennsylvania.

This report does not constitute certification of this product nor an opinion or endorsement by this laboratory. Intertek B&C will service this report for the entire test record retention period. The test record retention period ends four years after the test date. Test records, such as detailed drawings, datasheets, representative samples of test specimens, or other pertinent project documentation, will be retained for the entire test record retention period.

Unless differently required, Intertek reports apply the "Simple Acceptance" rule, also called "Shared Risk approach," of ILAC-G8:09/2019, Guidelines on Decision Rules and Statements of Conformity.

For INTERTEK B&C:

Ken R. Stough Vicki L. McElwain **COMPLETED BY: REVIEWED BY:** Project Manager -Lab Supervisor – **Product Testing Product Testing** TITLE: TITLE: **SIGNATURE: SIGNATURE:** DATE: 02/27/23 DATE: 02/27/23 KLW:nls/bsm

This report is for the exclusive use of Intertek's Client and is provided pursuant to the agreement between Intertek and its Client. Intertek's responsibility and liability are limited to the terms and conditions of the agreement. Intertek assumes no liability to any party, other than to the Client in accordance with the agreement, for any loss, expense or damage occasioned by the use of this report. Only the Client is authorized to permit copying or distribution of this report and then only in its entirety. Any use of the Intertek name or one of its marks for the sale or advertisement of the tested material, product or service must first be approved in writing by Intertek. The observations and test results in this report are relevant only to the sample(s) tested. This report by itself does not imply that the material, product, or service is or has ever been under an Intertek certification program.

Version: 06/15/21 Page 2 of 16 RT-R-AMER-Test-2806



Telephone: 717-764-7700 Facsimile: 717-764-4129 www.intertek.com/building

### TEST REPORT FOR CUSTOMER NAME OR SIMPLE NAME

Report No.: N9806.01-109-44

Date: 02/27/23

### **SECTION 2**

# **TEST METHOD(S)**

The specimens were evaluated in accordance with the following:

**ASTM E1886-19,** Standard Test Method for Performance of Exterior Windows, Curtain Walls, Doors, and Impact Protective Systems Impacted by Missile(s) and Exposed to Cyclic Pressure Differentials

**ASTM E1996-20,** Standard Specification for Performance of Exterior Windows, Curtain Walls, Doors, and Impact Protective Systems Impacted by Windborne Debris in Hurricanes

### **SECTION 3**

# **MATERIAL SOURCE/INSTALLATION**

Test specimens were provided by the client. Representative samples of the test specimen(s) will be retained by Intertek B&C for a minimum of four years from the test completion date.

The specimens were blind stopped into a Spruce-Pine-Fir wood buck. The rough opening allowed for no shim space. The interior and exterior perimeters of the window were sealed with foam tape. Installation of the tested product was performed by Intertek B&C.

LOCATION	ANCHOR DESCRIPTION	ANCHOR LOCATION
Interior and exterior jambs, head, and sill	2x4 wood blind stops with #16 x 3" pan head screws	Set continuously along the perimeter of the interior and exterior jambs, head, and sill, secured with two screws in each corner and placed 8" on center.

Tape and film were used to seal against air leakage during structural testing. In our opinion, the tape and film did not influence the results of the test.

Version: 06/15/21 Page 3 of 16 RT-R-AMER-Test-2806



Telephone: 717-764-7700 Facsimile: 717-764-4129 www.intertek.com/building

# **TEST REPORT FOR CUSTOMER NAME OR SIMPLE NAME**

Report No.: N9806.01-109-44

Date: 02/27/23

### **SECTION 4**

# **EQUIPMENT**

Cannon: Constructed from steel piping utilizing compressed air to propel the missile – A1207

Missile: 2x4 Southern Pine

Timing Device: Electronic Beam Type

Cycling Mechanism: Computer controlled centrifugal blower with electronic pressure measuring

device - 003921

**Tape Measure Verification**: 63788

Weather Station: 63316

### **SECTION 5**

### LIST OF OFFICIAL OBSERVERS

NAME	COMPANY
Charles Adiasor	Eastman Performance Films, LLC
Ken R. Stough	Intertek B&C
Vicki L. McElwain	Intertek B&C
Kenneth L. Wymer	Intertek B&C

# **SECTION 6**

### **TEST SPECIMEN DESCRIPTION**

Product Type: Dual Pane Wet Glazed Fixed Window

Series/Model: Annealed Window with PFS Attached 8 Mil Film

# **Product Size(s)**:

# Test Specimens #1 - #3:

OVERALL AREA:	WIDTH		HEIGHT	
2.2 m <sup>2</sup> (24.0 ft <sup>2</sup> )	millimeters inches r		millimeters	inches
Overall size	1219	48	1829	72

Version: 06/15/21 Page 4 of 16 RT-R-AMER-Test-2806



Telephone: 717-764-7700 Facsimile: 717-764-4129 www.intertek.com/building

# **TEST REPORT FOR CUSTOMER NAME OR SIMPLE NAME**

Report No.: N9806.01-109-44

Date: 02/27/23

The following descriptions apply to all specimens.

### Frame Construction:

rianne construction.	_				
FRAME MEMBER	MATERIAL	DESCRIPTION			
Head, sill, and jambs	Aluminum	Extruded, thermally improved, poured, and debridged			
	JOINERY TYPE	DETAIL			
All corners	Butted	The corners were secured together using #12 x 1 hex head screws through the jambs and into th head and sill screw bosses. Silicone was used t seal the gap in the glazing pocket.			

Reinforcement: No reinforcement was utilized.

Weatherstripping: No weatherstripping was utilized.

**Glazing**: No conclusions of any kind regarding the adequacy or inadequacy of the glass in any alazed test specimen(s) can be made.

GLASS TYPE	SPACER TYPE	INTERIOR LITE	EXTERIOR LITE	GLAZING METHOD
1" IG	Desiccant- filled aluminum box spacer	1/4" annealed 0.010" PFS attached laminate	1/4" annealed	Interior glazed against a glazing gasket and secured using a snap-in aluminum glazing bead at the sill. The glazing was sealed with structural silicone on the interior edge of the frame at the head, sill, and jambs.

LOCATION	QUANTITY	DAYLIGHT OPENING		GLASS BITE
		millimeters	inches	
Fixed daylight opening	1	1105 x 1715	43-1/2 x 67-1/2	7/16"

**Drainage**: No drainage was utilized.

Hardware: No hardware was utilized.

Version: 06/15/21 Page 5 of 16 RT-R-AMER-Test-2806



Telephone: 717-764-7700 Facsimile: 717-764-4129 www.intertek.com/building

# **TEST REPORT FOR CUSTOMER NAME OR SIMPLE NAME**

Report No.: N9806.01-109-44

Date: 02/27/23

### **SECTION 7**

### **TEST RESULTS**

The temperature during testing was 27°C (80°F). The results are tabulated as follows:

# **ASTM E1886, LARGE MISSILE IMPACT**

Conditioning Temperature: 27°C (80°F) Missile Weight: 2123 g (4.68 lbs) Missile Length: 1.2 m (3' 10")

Muzzle Distance from Test Specimen: 1.8 m (6')

Test Specimen #1: Orientation within ±5° of horizontal

IMPACT	#1
MISSILE VELOCITY	12.5 m/s (40.9 fps)
IMPACT AREA	Center of daylight opening
OBSERVATIONS	Missile hit target area, outer glass shattered, and inner glass cracked
RESULTS	Pass

# Test Specimen #2: Orientation within ±5° of horizontal

IMPACT	#1	
MISSILE VELOCITY	12.4 m/s (40.8 fps)	
IMPACT AREA	Lower left of daylight opening	
OBSERVATIONS	Missile hit target area, outer glass shattered, and inner glass cracked	
RESULTS	Pass	

# **Test Specimen #3**: Orientation within ±5° of horizontal

IMPACT	#1
MISSILE VELOCITY	12.3 m/s (40.5 fps)
IMPACT AREA	Top right corner of daylight opening
OBSERVATIONS	Missile hit target area, outer glass shattered, and inner glass cracked
RESULTS	Pass

**Note**: See Intertek B&C Sketch #1 for impact locations.

Version: 06/15/21 Page 6 of 16 RT-R-AMER-Test-2806



Telephone: 717-764-7700 Facsimile: 717-764-4129 www.intertek.com/building

# **TEST REPORT FOR CUSTOMER NAME OR SIMPLE NAME**

Report No.: N9806.01-109-44

Date: 02/27/23

# **ASTM E1886, AIR PRESSURE CYCLING**

Test Specimen #1:

Design Pressure: ±3352 Pa (±70.0 psf)

### **Positive Pressure:**

PRESSURE RANGE Pa (psf)	NUMBER OF CYCLES	AVERAGE CYCLE TIME (seconds)	OBSERVATIONS
670 to 1676 (14.0 to 35.0)	3500	2.94	Tear started at lower left jamb at glazing
0 to 2011 (0 to 42.0)	300	2.96	No additional damage observed
1676 to 2681 (35.0 to 56.0)	600	2.83	No additional damage observed
1005 to 3352 (21.0 to 70.0)	100	2.78	No additional damage observed

# **Negative Pressure:**

PRESSURE RANGE Pa (psf)	NUMBER OF CYCLES	AVERAGE CYCLE TIME (seconds)	OBSERVATIONS
1005 to 3352 (21.0 to 70.0)	50	2.99	No additional damage observed
1676 to 2681 (35.0 to 56.0)	1050	2.28	No additional damage observed
0 to 2011 (0 to 42.0)	50	2.97	No additional damage observed
670 to 1676 (14.0 to 35.0)	3350	2.73	No additional damage observed

Result: Pass

**Note**: Test Specimens #1, #2, and #3 were cycled in a common chamber for the **positive** pressure cycles only.

Version: 06/15/21 Page 7 of 16 RT-R-AMER-Test-2806



Telephone: 717-764-7700 Facsimile: 717-764-4129 www.intertek.com/building

# **TEST REPORT FOR CUSTOMER NAME OR SIMPLE NAME**

Report No.: N9806.01-109-44

Date: 02/27/23

# **ASTM E1886, AIR PRESSURE CYCLING**

Test Specimen #2:

Design Pressure: ±3352 Pa (±70.0 psf)

### **Positive Pressure:**

PRESSURE RANGE Pa (psf)	NUMBER OF CYCLES	AVERAGE CYCLE TIME (seconds)	OBSERVATIONS
670 to 1676 (14.0 to 35.0)	3500	2.94	Tear started at upper right jamb at glazing
0 to 2011 (0 to 42.0)	300	2.96	No additional damage observed
1676 to 2681 (35.0 to 56.0)	600	2.83	No additional damage observed
1005 to 3352 (21.0 to 70.0)	100	2.78	No additional damage observed

# **Negative Pressure:**

PRESSURE RANGE Pa (psf)	NUMBER OF CYCLES	AVERAGE CYCLE TIME (seconds)	OBSERVATIONS
1005 to 3352 (21.0 to 70.0)	50	3.00	No additional damage observed
1676 to 2681 (35.0 to 56.0)	1050	2.53	No additional damage observed
0 to 2011 (0 to 42.0)	50	3.00	No additional damage observed
670 to 1676 (14.0 to 35.0)	3350	2.57	No additional damage observed

Result: Pass

**Note**: Test Specimens #1, #2, and #3 were cycled in a common chamber for the **positive** pressure cycles only.

Version: 06/15/21 Page 8 of 16 RT-R-AMER-Test-2806



Telephone: 717-764-7700 Facsimile: 717-764-4129 www.intertek.com/building

# **TEST REPORT FOR CUSTOMER NAME OR SIMPLE NAME**

Report No.: N9806.01-109-44

Date: 02/27/23

### **ASTM E1886, AIR PRESSURE CYCLING**

Test Specimen #3:

**Design Pressure**: ±3352 Pa (±70.0 psf)

### Positive Pressure:

PRESSURE RANGE Pa (psf)	NUMBER OF CYCLES	AVERAGE CYCLE TIME (seconds)	OBSERVATIONS
670 to 1676 (14.0 to 35.0)	3500	2.94	No damage
0 to 2011 (0 to 42.0)	300	2.96	No additional damage observed
1676 to 2681 (35.0 to 56.0)	600	2.86	No additional damage observed
1005 to 3352 (21.0 to 70.0)	100	2.78	No additional damage observed

# **Negative Pressure:**

PRESSURE RANGE Pa (psf)	NUMBER OF CYCLES	AVERAGE CYCLE TIME (seconds)	OBSERVATIONS
1005 to 3352 (21.0 to 70.0)	50	2.65	No additional damage observed
1676 to 2681 (35.0 to 56.0)	1050	2.53	No additional damage observed
0 to 2011 (0 to 42.0)	50	3.00	No additional damage observed
670 to 1676 (14.0 to 35.0)	3350	2.57	No additional damage observed

Result: Pass

**Note**: Test Specimens #1, #2, and #3 were cycled in a common chamber for the **positive** pressure cycles only.

# **SECTION 8**

# **CONCLUSION**

The specimens tested met the performance requirements set forth in the referenced test procedures for a ±3352 Pa (±70.0 psf) Design Pressure with missile impacts corresponding to Missile Level C and Wind Zone 3. The specimens met the requirements of Section 7 of ASTM E1996.

Version: 06/15/21 Page 9 of 16 RT-R-AMER-Test-2806



Telephone: 717-764-7700 Facsimile: 717-764-4129 www.intertek.com/building

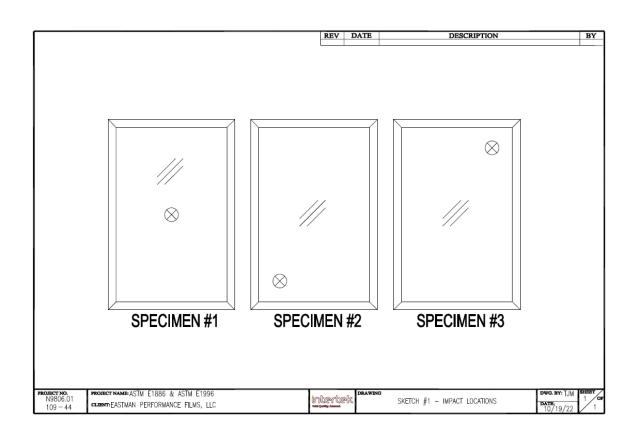
# **TEST REPORT FOR CUSTOMER NAME OR SIMPLE NAME**

Report No.: N9806.01-109-44

Date: 02/27/23

### **SECTION 9**

SKETCH(ES)





Telephone: 717-764-7700 Facsimile: 717-764-4129 www.intertek.com/building

# **TEST REPORT FOR CUSTOMER NAME OR SIMPLE NAME**

Report No.: N9806.01-109-44

Date: 02/27/23

# **SECTION 10**

### **PHOTOGRAPH**



Photo No. 1
Annealed Window with PFS Attached 8 Mil Film, Dual Pane Wet Glazed Fixed Window Prior to Testing

Version: 06/15/21 Page 11 of 16 RT-R-AMER-Test-2806



Telephone: 717-764-7700 Facsimile: 717-764-4129 www.intertek.com/building

# **TEST REPORT FOR CUSTOMER NAME OR SIMPLE NAME**

Report No.: N9806.01-109-44

Date: 02/27/23

### **SECTION 11**

### **DRAWINGS**

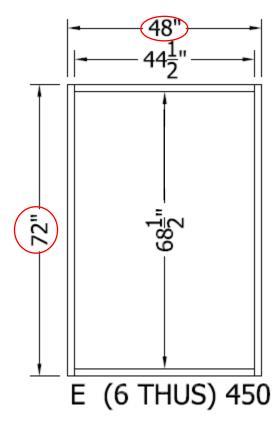
The test specimen drawings have been reviewed by Intertek B&C and are representative of the test specimen(s) reported herein. Test specimen construction was verified by Intertek B&C per the drawings included in this report. Any deviations are documented herein or on the drawings.

Version: 06/15/21 Page 12 of 16 RT-R-AMER-Test-2806

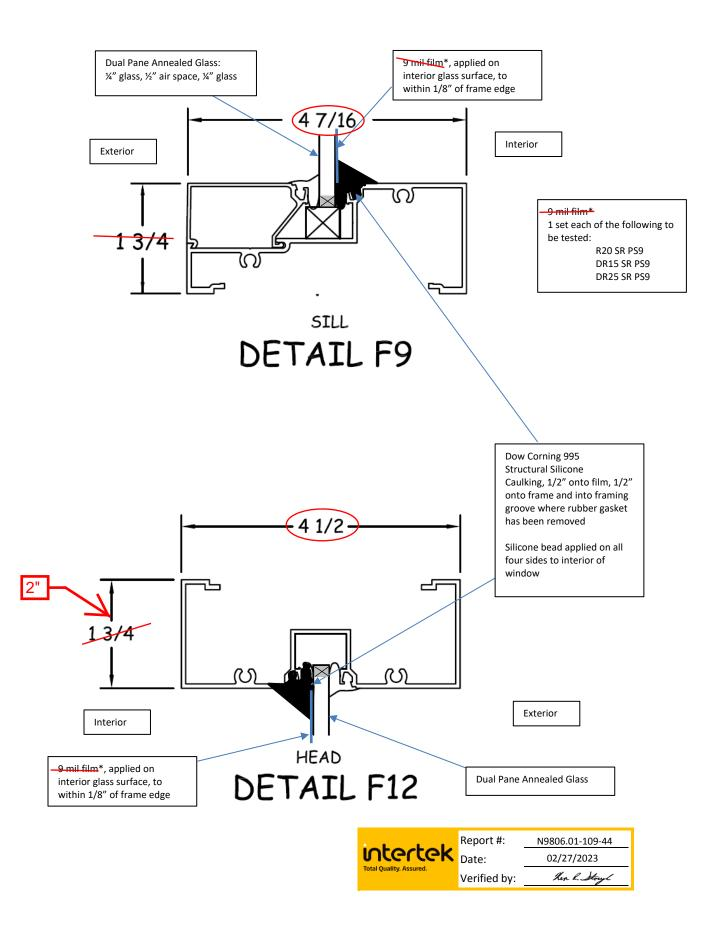
# Eastman Performance Films, LLC

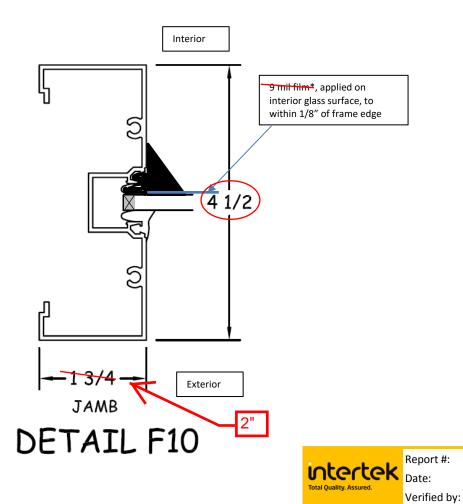
Intertek Quote 210800R0 Windstorm Testing Test Sample Details

# **Kawneer 450 Aluminum Framing**









N9806.01-109-44

02/27/2023 Kin L. Storyl



Telephone: 717-764-7700 Facsimile: 717-764-4129 www.intertek.com/building

# **TEST REPORT FOR CUSTOMER NAME OR SIMPLE NAME**

Report No.: N9806.01-109-44

Date: 02/27/23

# **SECTION 12**

# **REVISION LOG**

REVISION #	DATE	PAGES	REVISION
0	02/27/23	N/A	Original Report Issue